Local Control and Accountability Plan (LCAP) Update

Instructional Services Department Alysia Odipo, Ed.D. Chad Mabery, Ed.D.

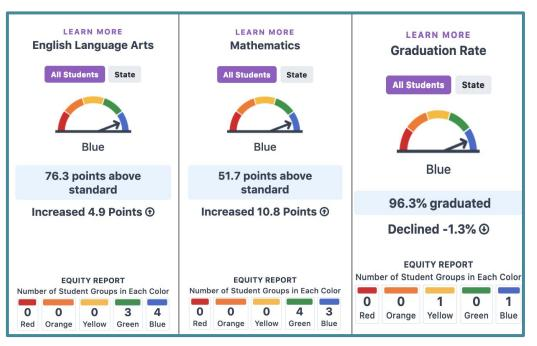


Increase student academic achievement and social/emotional strength through collaboration, critical thinking, creativity, and communication.

LCAP Goal One

Goal 1: Academic Achievement & Social/Emotional Strength

CA School Dashboard

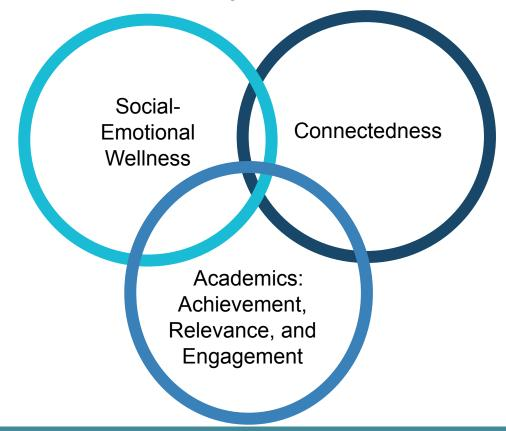


Hanover: LCAP Survey Analysis

- access to quality courses and variety of enrichment
- use of technology into instruction
- sufficient academic & social-emotional support
- academic support services available to special student populations
- engagement and support from school community

Goal 1: Academic Achievement & Social/Emotional Strength

18-19 Stakeholder Input & Feedback Themes

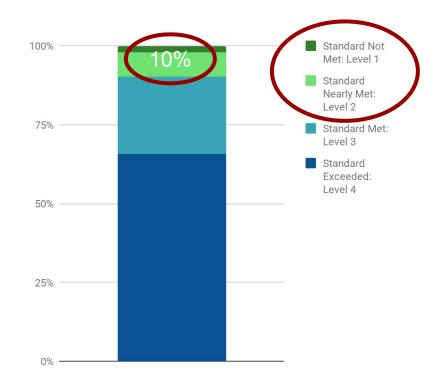


Local Control Accountability Plan Goal 1: Academic Achievement & Social/Emotional Strength

Multi-Tiered System of Support (MTSS)

Comprehensive Assessment System	Collaborative Problem Solving	System of Interventions	Systematic Progress Monitoring
 Essential Learning Outcomes (ELOs) Social Emotional 	 Professional Learning Communities (PLC) LCAP Advisory 	 Data-Informed, Schoolwide Targeted Interventions (K-8) 	 Student Information System (SIS) Early Warning System
 Screening Process New Universal 	District English	 Summer School and Online Credit Recovery 	SIS Analytics Dashboards
Screeners	Learner Advisory Committee (DELAC)	Restorative Practices	 Illuminate Education Assessments and Reports

SBAC ELA Overall Achievement Levels, Spring 2018: Number of Students Not or Nearly Meeting ELA Standards = 19




SBAC ELA Reading Claim Levels, Spring 2018: Number of Students Below Standard in ELA = 10



DIBELS:

Average Score, Fall 2018 = **19.2%**

Number of Students with a Score of 15 or Below = **47**





SRI Lexile Level:

Average Baseline Level, Fall 2018 = **855**

		Kinda
Grade 4	740-875	Gr
		67
		Gr
		Gr
		Gr

CCSS Lexile®

n/a

n/a

420.620

620-820

740-875

875-1010

925-1010

rade 1

rade 4

Number of Students with a Level of 740 or Below = **46**

	Autor		arrorati Sili ang arrorati Sili ang arrorati		504 Stud	Grade4 DIBELS Nest DIBELS Nest	dicator	04	av salitati
A NO Rate	3.7.	Level	теаг	reacher	Start Date	EXIL Date	Levei	intervention Activity	Aeries Notes
SudestNeet Laske by		4	2018-2019	Teacher	11-19-2018		Intensive	iReady/Novel Study	11/2018 Baseline: ORF 86 cwpm w/ 93% acc. Participates in reading interventio week 30 min each day. Using iReady and working on fluency. 1-28-19 Continue Group size 3:1 Intervention. Winter Benchmark: DORF 76 acc: 93% Retell: 28 C
Wonders High	ident 2	4	2018-2019	Teacher	9-24-2018		Intensive	OG Suffixing conventions Fluency; 10-15-18 switch to iReady/Novel Study	9/2018 Baseline: ORF 79 cwpm w/ 94% acc. Participates in reading intervention week 30 min each day using iReady and working on fluency. 1-28-19 Continue size 3:1 Intervention. Winter Benchmark: DORF 94 acc: 96% Retell: 21 Quality:
Frequency Words (HFW)	Student 3	4	2018-2019	Teacher	9-24-2018		Intensive	OG Suffixing conventions Fluency; 10-15-18 switch to iReady/Novel Study	9/2018 Baseline: ORF 61 cwpm w/ 92% acc. Participates in reading intervention week 30 min each day using iReady and working on fluency. 1-28-19 Exit interve Benchmark: DORF 78 acc: 98% Retell: 17 Quality: 3 DAZE: 14
	Student 4	4	2018-2019	Teacher	9-24-2018		Intensive	OG Suffixing conventions Fluency; 10-15-18 switch to iReady/Novel Study	9/2018 Baseline: ORF 80 cwpm w/ 91% acc. Participates in reading intervention week 30 min each day using iReady and working on fluency. 1-28-19 Exit interv Benchmark: DORF 117 acc: 96% Retell: 22 Quality: 3 DAZE: 12
	Student 5	4	2018-2019	Teacher	9-24-2018		Strategic	Fluency;10-15-18 switch iReady/Novel Study	9/2018 Baseline: ORF 70 cwpm w/ 99% acc. Participates in reading intervention week 30 min each day. Using iReady and working on fluency. 1-28-19 Exit inter Benchmark: DORF 70 acc: 99% Retell: 34 Quality: 3 DAZE: 7
	Student 6	4	2018-2019	Teacher	9-24-2018		Intensive	OG Suffixing conventions Fluency; 10-15-18 switch to EL intervention	9/2018 Baseline: ORF 50 cwpm w/ 89% acc. Participates in reading intervention week 30 min each day using OG suffixing conventions and fluency; 10-15-18 sw intervention.
	Student 7	4	2018-2019	Teacher	9-24-2018		Strategic	Fluency; 10-15-18 switch to EL intervention	9/2018 Baseline: ORF 76 cwpm w/ 99% acc. Participates in reading intervention week 30 min each day; 10-15-18 switch to EL intervention.
	Student 8	4	2018-2019	Teacher	9-24-2018		Strategic	Fluency; 10-15-18 switch to EL intervention	9/2018 Baseline: ORF 55 cwpm w/ 92% acc. Participates in reading intervention week 30 min each day; 10-15-18 switch to EL intervention.
	Student 9	4	2018-2019	Teacher	9-24-2018		Strategic	Fluency; 10-15-18 switch iReady/Novel Study	9/2018 Baseline: ORF 80 cwpm w/ 100% acc. Participates in reading intervention week 30 min each day using iReady and working on fluency. 1-28-19 Continue Winter Benchmark: DORF 86 acc: 99% Retell: 30 Quality: 3 DAZE:16

Orton Gillingham (OG) Training -Instructional Approach

Dr. Mabery's 4th grade Class

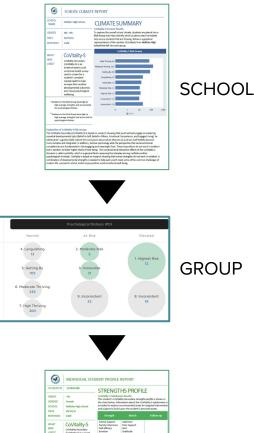
Student 1 SBAC ELA= Met SBAC Reading= Above SBAC Math= Exceeded SBAC Procedural= Above SBAC Conceptual= Below DIBELS Daze= 20 SRI= 968 CoVi= Highest Risk	Student 2 SBAC ELA= Nearly Met SBAC Reading= Below SBAC Writing= Nearly Met SBAC Math= Met DIBELS Daze= 14 SRI= 580 Wonders HFW= 270 CoVi= Getting By	Student 3 SBAC ELA= Met SBAC Writing= Below SBAC Math= Nearly Met DIBELS Daze= 18 SRI= 20 BPST III= 8 CoVi= Moderate Risk Thrively (5th grade)= Focus, Verbal, Social	Student 4 SBAC ELA= Nearly Met SBAC Reading= Nearly SBAC Math= Met SBAC Conceptual= Below DIBELS Daze= 22 SRI= 780 CoVi= High Thriving
Student 5	Student 6	Student 7	Student 8
Student 9	Student 10	Student 11	Student 12
Student 3	Student 14	Student 15	Student 16
Student 17	Student 18	Student 19	Student 20
Student 21	Student 22	Student 23	Student 24



Co-Vitality (Fall & Spring)

- → Parent/Guardian Student Strengths Report
- All Students: school culture and curriculum \rightarrow
- \rightarrow Moderate Risk
 - Student validation interview
 - Parent follow up
 - Periodic monitoring with Student Support Specialist
- → High Risk
 - Student validation interview
 - Parent follow up
 - Student Support Specialist referral
 - Individual or group support









Local Control Accountability Plan Goal 1: Academic Achievement & Social/Emotional Strength

Multi-Tiered System of Support (MTSS)

Comprehensive Assessment System	Collaborative Problem Solving	System of Interventions	Systematic Progress Monitoring
 Essential Learning Outcomes (ELOs) Social Emotional 	 Professional Learning Communities (PLC) LCAP Advisory 	 Data-Informed, Schoolwide Targeted Interventions (K-8) 	 Student Information System (SIS) Early Warning System
 Screening Process New Universal 	District English	 Summer School and Online Credit Recovery 	SIS Analytics Dashboards
Screeners	Learner Advisory Committee (DELAC)	Restorative Practices	 Illuminate Education Assessments and Reports

Local Control and Accountability Plan (LCAP) Update

Instructional Services Department Alysia Odipo, Ed.D. Chad Mabery, Ed.D.

